
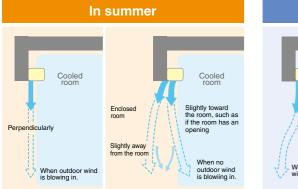
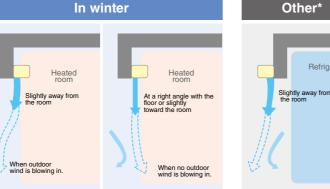
Keys to The Effective Use of the Air Curtains



The direction of air can be adjusted according to your needs. Take into account the following when adjusting the direction of the generated wind.





*The inside temperature differs significantly from the outside temperature (such as in the case of a refrigerator.) (Make sure there is nothing in the way of the generated wind.)

Refrigerato



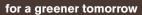
Air Curtain





HEAD OFFICE : TOKYO BLDG., 2-7-3 MARUNOUCHI, CHIYODA-KU, TOKYO 100-8310, JAPAN www.MitsubishiElectric.com







A Hidden Barrier Giving Tangible Benefits







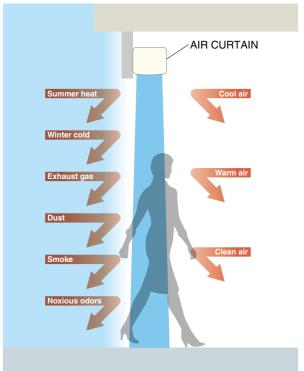
GK Standard Type

GK High-Power Type

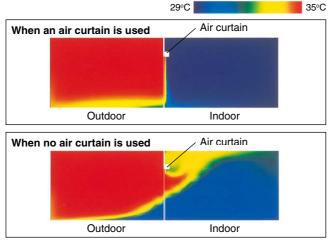
MK High-Power Type

Mitsubishi Electric Air Curtains are the perfect way to provide your premises with a comfortable, clean and hygienic environment while saving energy with a quiet, efficient and powerful operation.

The benefits of Air Curtains

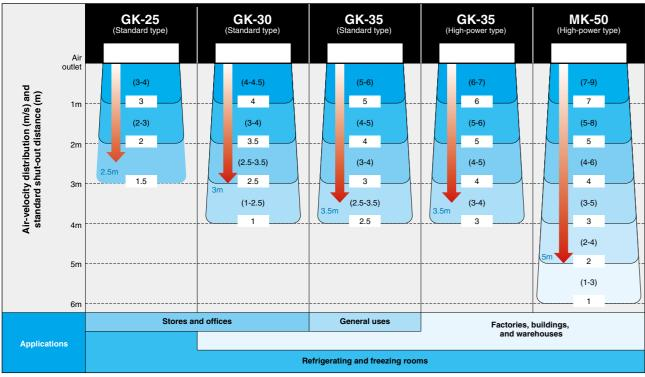


◆ Temperature Insulation Effectiveness



Experiments have proven that the air curtain effectively blocks 70-90% of outdoor heat or cold air, where a glass panel is assumed to block them 100%. (The effect may vary according to the difference between indoor and outdoor temperatures, whether there is wind outdoors, or the height of the air curtain.)

Air Velocity Distribution(m/s)



*The figure in \square indicates average velocity (m/s) at the given distance

*The figure in parentheses indicates maximum velocity (m/s) in each one(1) meter square area. *The above shows velocities in spaces free of any differences between outdoor and indoor pressure, temperature, or ambient wind.

Air Curtain Range **GK Standard Type**

				Anne	*Operating cond temperatures b relative humidity Usage outside o deformation, irre	etweer of 90% (f this ra	n -10° or less ange m	C and +4 at room ter ay result in	5 mj n
					Dimensions			ι	J
Applicab	ole for				Model	Α	В	С	Į
					GK-2509YS2-CE	900	750	5	
						1194	1044	6	
					GK-3009AS2-CE GK-3012AS2-CE	900	750	5	+
Buildings	Buildings Stores Factories Warehouses					1194	1044	-	+
<u> </u>	L			GK-3509CS-E2	910	610	5	╀	
Specifica	tions				GK-3512DS-E2	1187 887		6	
Model	Power Supply	Fan Speed	Airflow Rate [m ³ / h] (50/60Hz)	Current [A] (50/60Hz)	Power Consumption [W] (50/60Hz)	[m/ s (50/6	sec] 0Hz)	Noise [dB (50/60Hz)	Ĵ
		High	1260-1340/1220	0.25-0.26/0.31	54-61/69	9.5/	9.5	44.5-46/44	ł
GK-2509YS2-CE		Low	910-1100/820	0.22-0.24/0.24	48-57/53	7/	7	38-41/35	
OK 0540100 OF	1	High	1550-1620/1560	0.30-0.32/0.40	67-77/89	9.5/	9.5	45-46/46	
GK-2512AS2-CE	Single-phase, 50/60Hz	Low	1160-1370/1000	0.25-0.28/0.29	55-66/64	7/	7	37.5-42/36	
GK-3009AS2-CE	220-240/220V	High	1450-1470/1640	0.41-0.49/0.47	80-96/102	12/	'12	47-47.5/50	
GR-3009AS2-CE		Low	1200-1250/1060	0.34-0.35/0.36	71-80/77	8/8		43.5-45.5/40	
GK-3012AS2-CE		High	1740-1760/1950	0.45-0.53/0.60	96-114/125	12/12		47.5-48.5/51	
		Low	1460-1600/1220	0.38-0.40/0.43	84-96/95	8/8		46-47/42	
GK-3509CS-E2		High	2100 0.87-0.94		191-223	13.5		58-58	
GR-55050-3-E2	Single-phase, 50Hz	Low	1860	0.74-0.75	155-170	1	1	55.5-56	
GK-3512DS-E2	220-240V	High	2640	1.05-1.13	227-267	13	.5	58-58.5	
						1			-

0.89-0.90 The printed color of the products is slightly different from those of the actual products. GK3509/3512 does not have a switch

187-206

GK High-Power Type

Low

2310

*Operating conditions: Ambient and transfer a temperatures between -10°C and +45°C, an relative humidity of 90% or less at room temperature Usage outside of this range may result in burning deformation, irregular rotation, or damage.												
Applicable for					Dimensions Unit : mm							
					Model	A	в	c	D			
			•		GK-3506SA	600	-	287.5	4			
	1	111			GK-3509SA	900 76		588	8			
					GK-3512SA	1180 355.		867.5	8			
Buildings	Stores	JŪ	actories	arehouses								
■ Specifications												
Model	Power Supply	Fan Speed	Airflow Rate [m ³ / h] (50Hz)	Current [A] (50Hz)	Power Consumption [W] (50Hz)	Max. Air Ve [m/ se (50H	ec] (Noise [dB] (50Hz)	Weight [kg]			
GK-3506SA	Single-phase, 50Hz 220-240V	High	1440-1560	0.75-0.75	165-175	16-17		64.5-66.5	15.5			
		Low	1190-1350	0.75-0.75	165-180	12-1	·	61-64	13.5			
GK-3509SA		High	2160-2340	1.1-1.1	250-265	16-17.5		66-68.5	20			
		Low	1790-2030	1.1-1.1	250-270	12-1	·	63-66				
GK-3512SA		High Low	2880-3120 2380-2700	1.5-1.5	335-355 335-360	16-17		67.5-70	25			
		LOW	2000-2700	1.0-1.0	333-360	12-1	*	04.0-07.0				

The printed color of the products is slightly different from those of the actual products.

MK High-Power Type

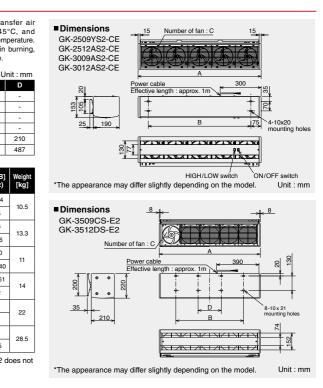
50/60Hz

MK-5012T-E1 380-415/380V

					tem rela Usa	erating condi operatures b tive humidity o age outside of ormation, irreg	etween -10° f 90% or less this range n	C and +4 at room te nay result i	15° mp in			
				Ame		Dimensio	ns		Ur			
<u> </u>						Model	В					
Applicab	ble for				[MK-5010T-E	1018	318	Γ			
					[MK-5012T-E	1260	560				
Buildings Stores Factories Warehouses												
Model	Power Supply	Fan Speed	Airflow Rate [m ³ / h] (50/60Hz)	Current [A] (50/60Hz)		Consumption [W] 50/60Hz)	Max. Air Velocity [m/ sec] (50/60Hz)	Noise [de (50/60Hz				
MK-5010T-E1	Three-phase.	50	3950	0.64-0.67		336-368	16	62				
		0.0	4250	0.74		422	17	64				

0.80-0.84 0.93 63 5 The printed color of the products is slightly different from those of the actual products. The above specifications are subject to change without notice due to countinuing product improvement

5000





55.5-56.5

11

