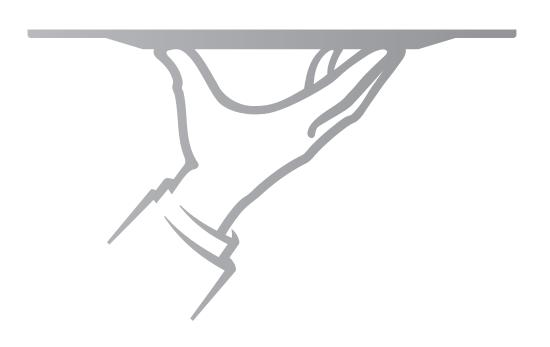




BUILDING SOLUTIONS



BUILDING CONCIERGE



Leave it to us

Do you have any concerns with your buildings or elevators? We, *Building Concierge*, having served customers in more than 90 countries worldwide, are here to solve your concerns. We provide one-stop solutions for secure, convenient, and economical of your building. Feel free to contact us with any inquiries.



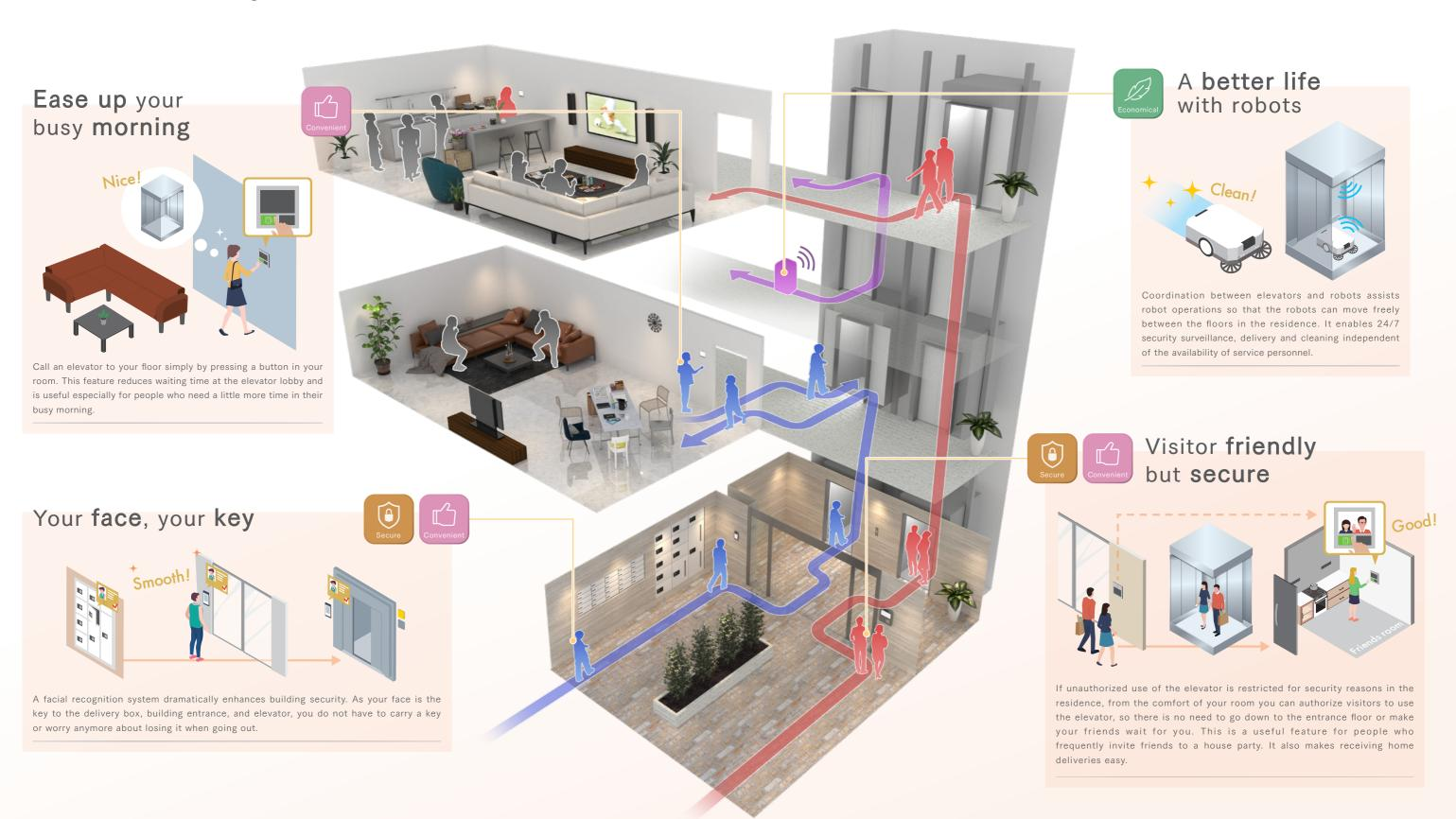


OFFICE SOLUTIONS



RESIDENCE SOLUTIONS

Ensure security, but also comfort

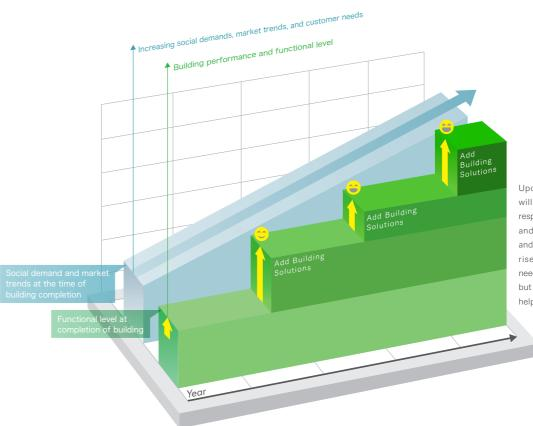


Search by Purpose

How to enhance security	
To limit the destination floor of the elevator, from inside the elevator	4-1 to 4-3 4-1 to 4-3
To reduce the number of stops before reaching a destination floor — 3- To reduce waiting time at the elevator lobby when going out — How to call an elevator more conveniently	
To reduce peak-time congestion at the elevator lobby To call an elevator hands-free To access other floors without touching elevator call buttons — 2-1 to 2-3, 3-2, 4-1 to 4-3, 6, To call an elevator with a personal smartphone To keep an elevator in standby at the lobby for arriving VIP guests To prioritize the allocation of an elevator closest to the floor where a call button is pressed To prioritize calls from the executive floor	9-11, 9-12 6 9-5 9-4
How to solve labor shortage To reduce labor costs by utilizing delivery, cleaning, and security robots	- 5-1, 5-2
How to increase energy savings To reduce power consumption by elevators To regenerate power from elevators for use in building equipment	
How to monitor building facilities	
To consolidate bothersome inquiries about building management to a single company —— To grasp the operation status of building facilities — To simply monitor elevator status —— To measure CO2 concentration in a building to improve work efficiency ———— To visualize the power consumption and regenerative power of elevators ————————————————————————————————————	8-2 8-2 8-1 8-2 8-2
Tips	
To visit a friend's room in a high security residence To always keep an elevator in standby at the main floor To ease elevator traffic during peak time To prioritize the allocation of a specific elevator (e.g., when there is a restriction on an elevator going to the basement floor among a group of elevators) To automatically call the next elevator in a crowded boarding area	2-3 —— 9-6 — 9-7,9-8 —— 9-9
To ride in an elevator with fewer passengers during off-peak hours ————————————————————————————————————	—— 9-2 —— 9-13

Features

In-car Card Reader —	1	(a)	Energy Savings —	— 7	
Residence Call	2		Energy Saving Operation (ESO)	<i>7</i> -1	$[\mathcal{Q}]$
Elevator call from home	2-1		Regenerative Converter (PCNV)	7-2	$[\mathcal{Q}]$
Visitor call from building entrance	2-2		Building Management System (BMS)) – 8	
Elevator call from a Resident's room	2-3		Elevator simple monitoring	8-1	[
Destination Oriented Allocation System (DOAS)	3		Total building management	8-2	
•			Unique Elevator Functions ———	— 9	
DOAS without security gate	3-1		Second Car Prediction (TCP)	9-1	
DOAS with security gate	3-2		Light-load Car Priority Service (UCPS)	9-2	
Door & Elevator Security —	4		Bank-Separation Operation (BSO)	9-3	[
By card reader	4-1		Closest Car Priority Service (CNPS)	9-4	
By QR code	4-2		VIP Operation (VIP-S)	9-5	
By facial recognition	4-3		Main Floor Parking (MFP)	9-6	
Elevator x Robot Collaboration —	5		Up Peak Service (UPS)	9-7	
Robot exclusive operation	5-1	7	Lunchtime Service (LTS)	9-8	
Passenger & robot operation	5-2	7	Special Car Priority Service (SCPS)	9-9	
Smartphone Call	6		Special Floor Priority Service (SFPS)	9-10	
			Touchless hall operation panel (HOP)	9-11	
			Touchless button	9-12	
Economical Secure	Conv	venient	Circulation fan with Plasma Quad™	9-13	



Upon completion of a building, we will provide building solutions that respond to prevailing social demands and market trends. Social demands and market trends will continue to rise over time() and customer needs/requirements will also increase, but the addition of solutions() will help solve those needs.

Some functions may not be available in certain countries. Please consult our local agents for details. Please inquire with our local agents about the scope of services we provide.



Our elevators, escalators and building management systems are always
evolving, helping achieve our goal of being the No.1 brand in quality.

In order to satisfy customers in all aspects of comfort, efficiency and safety while realizing a
sustainable society, quality must be of the highest level in all products and business
activities, while priority is place on consideration for the environment.

As the times change, we promise to utilize the collective strengths of its advanced and environmental
technologies to offer its customers safe and reliable products while contributing to society.

* Quality in Motion is a trademark of Mitsubishi Electric Corporation.

MITSUBISHI ELECTRIC BUILDING SOLUTIONS CORPORATION

HEAD OFFICE: TOKYO BLDG., 2-7-3, MARUNOUCHI, CHIYODA-KU, TOKYO 100-8310, JAPAN
www.MitsubishiElectric.com/elevator

▲ Safety Tips: Be sure to read the instruction manual fully before using this product.